How To Fill Out The FAFSA 101

A Guide to Completing the FAFSA Online

What You Need to Know

- Must file every year in college
- Can file January 1st of your senior year
- FSA ID (Parent/Student)

The earlier the BETTER!!

How Do Individuals Apply?

Free Application for Federal Student Aid (FAFSA)

www.FAFSA.gov



PROUD SPONSOR of the AMERICAN MIND®

FAFSA° Free Application for Federal Student Aid











SEARCH Español

Get help paying for college

Submit a Free Application for Federal Student Aid (FAFSA)



New to the FAFSA?

Start A New FAFSA

Returning User?

- Make a correction
- Add a school
- View your Student Aid Report (SAR), and more...

Login

Help and Hints

Login Options

The FSA ID, which consists

of a user-created username

and password, replaced the

allows users to electronically

access personal information

on Federal Student Aid Web

electronically sign a FAFSA.

Enter your FSA ID (only the student should log in with an

sites as well as

Select one:

FSA ID).

Or

PIN effective May, 2015. It



S

U

D

Ε

N



SEARCH

Login

Student Information

Form Approved OMB No. 1845-0001 App. Exp. 12/31/2017

Instructions are provided for each FAFSA question in the Help and Hints section on the right side of the page and are also available by clicking **Need Help?** at the bottom of the page.

Enter either your (the student's) FSA ID or personal information to log in to FAFSA on the Web.

OR

Enter your (the student's) FSA ID

Do not log in with the FSA ID if you are not the student.

Enter the student's information

NEXT >

Enter the student's name, Social Security Number and date of birth. (You may have to enter your FSA ID later in

NEED HELP?



т

U

D

Е

N



SEARCH

Login

Student Information

Form Approved OMB No. 1845-0001 App. Exp. 12/31/2017

Instructions are provided for each FAFSA question in the Help and Hints section on the right side of the page and are also available by clicking **Need Help?** at the bottom of the page.

Enter either your (the student's) FSA ID or personal information to log in to FAFSA on the Web.

OR

Enter your (the student's) FSA ID

Do not log in with the FSA ID if you are not the student.

Enter the student's information

The student's first name

The student's full last name

The student's Social Security Number

From a Freely Associated State?

s date of hirt

The student's date of birth (mmddyyyy)

NEXT >

Help and Hints

Login Options

The FSA ID, which consists of a user-created username and password, replaced the PIN effective May, 2015. It allows users to electronically access personal information on Federal Student Aid Web sites as well as electronically sign a FAFSA.

Select one:

Enter your FSA ID (only the student should log in with an FSA ID),

Or

Enter the student's name, Social Security Number and date of birth. (You may have to enter your FSA ID later in

NEED HELP?

Site Last Updated: Sunday, January 24, 2016

Download Adobe Reader



Ū

D

Е

N



SEARCH

Login

Student Information

Form Approved OMB No. 1845-0001 App. Exp. 12/31/2017

Instructions are provided for each FAFSA question in the Help and Hints section on the right side of the page and are also available by clicking **Need Help?** at the bottom of the page.

Enter either your (the student's) FSA ID or personal information to log in to FAFSA on the Web.

OR

Enter your (the student's) FSA ID

Do not log in with the FSA ID if you are not the student.

Create an FSA ID

FSA ID Username or Verified E-mail Address

Forgot Username

FSA ID Password

Forgot Password

Enter the student's information

Help and Hints

Login Options

The FSA ID, which consists of a user-created username and password, replaced the PIN effective May, 2015. It allows users to electronically access personal information on Federal Student Aid Web sites as well as electronically sign a FAFSA.

Select one:

Enter your FSA ID (only the student should log in with an FSA ID),

Or

Enter the student's name, Social Security Number and date of birth. (You may have to enter your FSA ID later in

NEXT >

NEED HELP?

Site Last Updated: Sunday, January 24, 2016

Download Adobe Reader



U

D

Ε

N



SEARCH

Login

Student Information

Form Approved OMB No. 1845-0001 App. Exp. 12/31/2017

Instructions are provided for each FAFSA question in the Help and Hints section on the right side of the page and are also available by clicking **Need Help?** at the bottom of the page

Enter either your (the student's) FSA ID or personal information to log in to FAFSA on the Web.

OR

Enter your (the student's) FSA ID

Do not log in with the FSA ID if you are not the student.

Enter the student's information

The student's first name Melanie

The student's full last name Howard

The student's Social Security Number

From a Freely Associated State?

123-45-6789

The student's date of birth (mmddyyyy)

01/25/1996





Help and Hints

The student's date of birth

For an extra level of security, select the Virtual Keyboard icon and use your mouse to select the characters.

You must enter the student's date of birth.

Enter the date of birth in "mmddyyyy" format, and make sure it exactly matches the date of birth on file with the Social Security Administration. For example, if the student's date of birth is May 3, 1980, type 05031980.

More>>>

NEED HELP?



U

D

Ε

Ν

т



SEARCH

Login



ii Welcome, Melanie!

You should review the information you entered to make sure it is accurate before clicking Next.

If you believe you have already submitted a FAFSA and the information you provided on this page is correct, Contact Us for assistance.

Student Information

Form Approved OMB No. 1845-0001 App. Exp. 12/31/2017

Instructions are provided for each FAFSA question in the Help and Hints section on the right side of the page and are also available by clicking **Need Help?** at the bottom of the page.

Enter either your (the student's) FSA ID or personal information to log in to FAFSA on the Web.

OR

Enter your (the student's) FSA ID

Do not log in with the FSA ID if you are not the student.

Enter the student's information

The student's first name Melanie

The student's full last name

The student's Social Security Number

From a Freely Associated State?

123-45-6789

The student's date of birth (mmddyyyy)

01/25/1996

Howard



NEXT >

Help and Hints

Login Options

The FSA ID, which consists of a user-created username and password, replaced the PIN effective May, 2015. It allows users to electronically access personal information on Federal Student Aid Web sites as well as electronically sign a FAFSA.

Select one:

Enter your FSA ID (only the student should log in with an FSA ID),

Or

Enter the student's name, Social Security Number and date of birth. (You may have to enter your FSA ID later in

NEED HELP?



T

U

D

Ε

N



Welcome, Melanie Logout

SEARCH

Get Started

Welcome, Melanie Howard!

Fill out your FAFSA (Free Application for Federal Student Aid)!

To receive federal student financial aid, you need to fill out a FAFSA every school year. Let's get started.

When are you attending college?

Between July 1, 2016 and June 30, 2017?

START 2016-2017 FAFSA

Between July 1, 2015 and June 30, 2016?

START 2015-2016 FAFSA

If you are applying for a summer session, or just don't know which application to complete, check with the college you are planning to attend.

FSAID

Last Time, Date FSA ID Used:

FSA ID Status:

Create an FSAID

There is no FSA ID on file for the information you entered.

NEED HELP?

Site Last Updated: Sunday, January 24, 2016

Download Adobe Reader



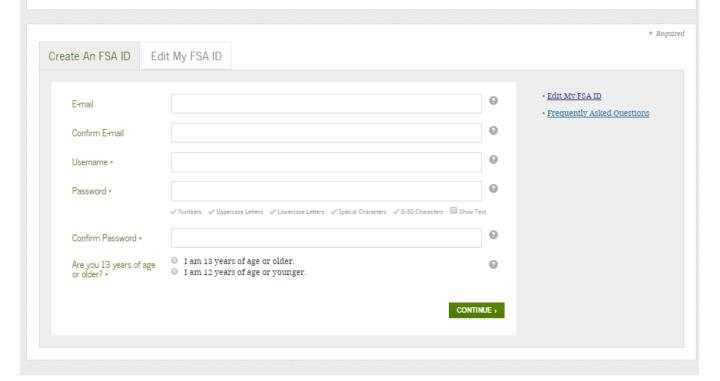
PROUD SPONSOR of the AMERICAN MIND®

Create a New FSA ID

An FSA ID gives you access to Federal Student Aid's online systems and can serve as your legal signature.

Only create an FSA ID using your own personal information and for your own exclusive use. You are not authorized to create an FSA ID on behalf of someone else, including a family member. Misrepresentation of your identity to the federal government could result in criminal or civil penalties.

To create your own personal FSA ID, enter answers for the questions below and select CONTINUE.



This is a U.S. Federal Government owned computer system, for the use by authorized users only. Unauthorized access violates Title 18, U.S. Code Section 1030 and other applicable statutes. Violations are punishable by civil and criminal penalities. Use of this system implies consent to have all activities on this system monitored and recorded, which can be provided as evidence to law enforcement officials.



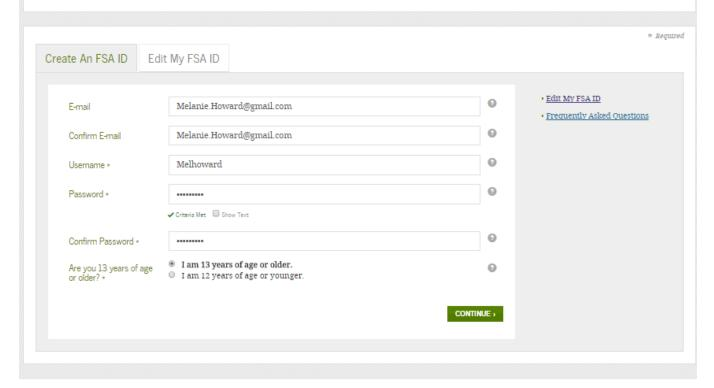
PROUD SPONSOR of the AMERICAN MIND®

Create a New FSA ID

An FSA ID gives you access to Federal Student Aid's online systems and can serve as your legal signature.

Only create an FSA ID using your own personal information and for your own exclusive use. You are not authorized to create an FSA ID on behalf of someone else, including a family member. Misrepresentation of your identity to the federal government could result in criminal or civil penalties.

To create your own personal FSA ID, enter answers for the questions below and select CONTINUE.



This is a U.S. Federal Government owned computer system, for the use by authorized users only. Unauthorized access violates Title 18, U.S. Code Section 1030 and other applicable statutes. Violations are punishable by civil and criminal penalties. Use of this system implies consent to have all activities on this system monitored and recorded, which can be provided as evidence to law enforcement officials.



Federal Student Aid

PROUD SPONSOR of the AMERICAN MIND®

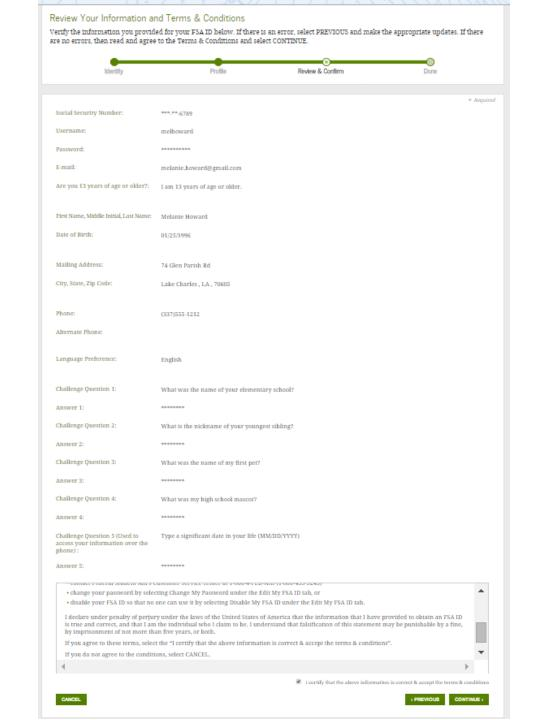
Personal Identification Information To apply for an FSA ID, complete the information below and select CONTINUE. I understand that I will be required to certify that the information that I provide to obtain an FSA ID is true and correct and that I am the individual who I claim to be. If I am not that person who I claim to be, I understand that I am not authorized to proceed and that I should exit this form now. If I provide false or misleading information, I understand that I may be fined, sent to prison for not more than five years, or both. Identity Profile Review & Confirm Done * Required Social Security Number * Show Text Date of Birth * 01/25/1996 0 First Name, Middle Initial, Last Name * Melanie Howard CANCEL ← PREVIOUS CONTINUE >

Profile Information First, review the information you have provided carefully. Mistakes can cause delays or problems with the disbursement or repayment of financial aid. Then complete the additional questions below. Select CONTINUE to proceed. Profile Review & Confirm Done Identity Social Security Number * 6789 Show Text First Name, Middle Initial, Last Name * 0 Melanie Howard 0 Date of Birth * 01/25/1996 Username * 0 melhoward Password * 0 ******** ✔ Criteria Met Show Text Confirm Password * 0 ********* 0 E-mail melanie.howard@gmail.com Confirm E-mail melanie.howard@gmail.com 0 Mailing Address 74 Glen Parish Rd 0 City, State, Zip Code Lake Charles LA • 70605 0 Phone (337) 555-1212 0 Alternate Phone 0 Language Preference ⊕ English ○ Español CANCEL CONTINUE >



PROUD SPONSOR of the AMERICAN MIND®

Challenge Questions And A Challenge questions and answers a challenge questions and answers b	are used to retrieve your username o	r password if you forget them an	d to unlock your account. Provide the	
•	<u> </u>	•		
Identity	Profile	Review & Confirm	Done	
Challenge Question 1 *	What was the name of your elementary scho	What was the name of your elementary school?		
Answer 1 *		9		
Allower	*****	Show Text		
Challenge Question 2 *	What is the nickname of your youngest sibli	What is the nickname of your youngest sibling?		
Answer 2 *	*****	9		
		Show Text		
Challenge Question 3 *	What was the name of my first pet?		•	
Answer 3 *	*****	•		
		Show Text		
Challenge Question 4 *	What was my high school mascot?		0	
Answer 4 *	•••••	•		
		Show Text		
Challenge Question 5 (Used to access your information over the phone) *	Type a significant date in your life (MM	I/DD/YYYY)	•	
Answer 5 *				
		Show Text		
CANCEL			¿ PREVIOUS CONTINUE »	
Gratual.			(FREVIOUS CONTINUE)	





т

Ū

D

Ε

N



SEARCH

Login

Student Information

Form Approved OMB No. 1845-0001 App. Exp. 12/31/2017

Instructions are provided for each FAFSA question in the Help and Hints section on the right side of the page and are also available by clicking **Need Help?** at the bottom of the page.

Enter either your (the student's) FSA ID or personal information to log in to FAFSA on the Web.

OR

Enter your (the student's) FSA ID

Do not log in with the FSA ID if you are not the student.

Create an FSA ID

FSA ID Username or Verified E-mail Address

anieHoward@gmail.com

Forgot Username

FSA ID Password

•••••

Forgot Password

Enter the student's information

Help and Hints

The student's FSA ID Password

Enter your FSA ID password.

This field is case-sensitive. If you have forgotten your password, click "Forgot Password"

Note: The password must be between 8 to 30 characters long. You can use any combination of numbers, uppercase and lowercase letters, and / or special characters.

More>>>

NEXT >

NEED HELP?





SEARCH

Start Your 2016-2017 FAFSA Form Approved OMB No. 1845-0001 Арр. Ехр. 12/31/2017 S Create a Save Key. The Save Key is for temporary use for you or your parent to return and complete this specific FAFSA. Create a Save Key U D Re-enter Save Key Ε N NEXT > NEED HELP? MY FAFSA

Help and Hints

Create a Save Key

You must create a save key. The save key allows you to return to an application or correction later if you need to stop and save your work. It also allows you to share access to your application or correction if your parent needs to add information or sign.

The save key must be between 4 and 8 characters long. You can use any combination of numbers and / or uppercase and lowercase letters. For example, the save key "Student2" is different than the save key "STuDeNt2."

Try to choose a save key that

Site Last Updated: Sunday, January 24, 2016

Download Adobe Reader



T

U

D

Ε

N

SEARCH

Student Demographics School Selection Dependency Status Parent Demographics Financial Information Sign & Submit

Confirmation

Introduction Page - 2016-2017 FAFSA

Use the **Next** and **Previous** buttons to move from page to page in the form. If you use your browser's back and forward buttons to move from page to page, you may lose your data.

Additional information about FAFSA on the Web:

How can I get help completing my FAFSA?

How many steps does it take to complete?

How long will it take to complete?

Can I save my FAFSA if I can't finish it?

Documents needed to complete the FAFSA

Signing the FAFSA

FAFSA on the Web Security and Privacy

NEXT >

EXIT



S т

U

D

Ε

N

т

SEARCH

Student Demographics

School Selection Dependency Status

Parent Demographics

Financial Information Sign & Submit Confirmation

Student Demographic Information

Your last name	Your first name	Your middle initial
Howard	Melanie	

Your Social Security Number

123-45-6789

Your date of birth (mmddyyyy)

01/25/1996



Are you male or female?

Male Female

Your permanent mailing address (include apt. number)

75 Glen Parrish Rd

Your city (and country if not U.S.) Your state Louisiana

Lake Charles

Your ZIP code 70605

Have you lived in Louisiana for at least 5 years?

Yes No

Your telephone number

(337) 555-1212

Your e-mail address Re-enter your e-mail address MelanieHoward @gmail.com MelanieHoward@gmail.com

What is your marital status as of today?

I am single

Do you have driver's license information that you want to provide?

Yes
No

Your driver's license number Your driver's license state

54488915 Louisiana

PREVIOUS

NEXT >

NEED HELP? SAVE

CLEAR ALL DATA VIEW FAFSA SUMMARY

EXIT

Help and Hints

Student's Driver's License State

Question 12

Select the state that issued your driver's license or identification card. Select Foreign Country if your license was issued by a foreign country.

Student Demographics School Selection Dependency Status Parent Demographics Financial Information

EXIT

Sign & Submit Confirmation

S

Т

U

D

Е

N

Т

Student Eligibility
Are you a U.S. citizen?
Yes, I am a U.S. citizen (or U.S. national) ▼
What will your high school completion status be when you begin college in the 2016- 2017 school year?
High school diploma ▼
What will your grade level be when you begin the 2016-2017 school year?
Never attended college/1st yr. ▼
What degree or certificate will you be working on when you begin the 2016-2017 school year?
1st bachelor's degree ▼
Are you interested in being considered for work-study? Yes ▼
Will you have your first bachelor's degree before you begin the 2016-2017 school year? Tes No
Are you a foster youth or were you at any time in the foster care system? No ▼
Highest school completed by Parent 1 High School ▼
Highest school completed by Parent 2 College or beyond ▼
⟨PREVIOUS NEXT >

CLEAR ALL DATA VIEW FAFSA SUMMARY

Help and Hints

Parent's Educational Level
Question 24 and 25

Select the answer that best describes your parent's highest level of education completed.

This question is used for state scholarship purposes only and does not affect your eligibility for federal student aid. For this question, parent means your birth or adoptive parent. Do not answer this question about a stepparent, legal guardian, or foster parent.

NEED HELP? SAVE



U

D

Е

N

т

SEARCH

Student Demographics

School Selection Dependency Status

Parent Demographics

Financial Information

Sign & Submit Confirmation

Student Eligibility continued

Enter the name, city, and state of your high school, then click Confirm.

What is the name of your high school? Alfred M. Barbe High School

In what city is your high school located?

Lake Charles

In what state is your high school located? Louisiana

CONFIRM

PREVIOUS

NEXT

EXIT

NEED HELP? SAVE

CLEAR ALL DATA VIEW FAFSA SUMMARY

Help and Hints

Student's High School Name, City, and State Question 27

Enter the name, city, and state of the high school where you received or will receive your high school diploma.

Select Foreign Country from the "In what state is your high school located?" dropdown box if you received a foreign school diploma that is equivalent to a U.S. high school diploma.

Enter as much information as possible to receive the most relevant search results. For the high school name and city, you may enter _



Ε

SEARCH

Student Demographics

School Selection Dependency **Status**

Parent Demographics

Financial Information Sign & Submit Confirmation

Student Eligibility continued

Enter the name, city, and state of your high school, then click Confirm.

What is the name of your high school? Alfred M. Barbe High School

In what city is your high school located?

Lake Charles

In what state is your high school located?

Louisiana

CONFIRM

We found 12 results that meet your criteria. To narrow your results, change the information in the entry fields above to better clarify your request and click Confirm again.

Click the Select link next to the correct high school to add it to your application. If your high school is not listed and you believe you entered the information correctly, click Next to continue.



PREVIOUS NEXT >

NEED HELP? SAVE

CLEAR ALL DATA VIEW FAFSA SUMMARY

EXIT

Help and Hints

Student's High School Name, City, and State

Question 27

Enter the name, city, and state of the high school where you received or will receive your high school diploma.

Select Foreign Country from the "In what state is your high school located?" dropdown box if you received a foreign school diploma that is equivalent to a U.S. high school diploma.

Enter as much information as possible to receive the most relevant search results. For the high school name and city, you may enter the full name or commonly accepted ahhraviatione or aliaeae



Т

U

D

Ε

N

Т

SEARCH

Student Demographics

School Selection Dependency Status

Parent Demographics

Financial. Information Sign & Submit Confirmation

Student Eligibility continued



The high school you selected was added to your application. Click Next to continue.

Enter the name, city, and state of your high school, then click Confirm.

What is the name of your high school?

ALFRED M. BARBE HIGH SCHOOL

In what city is your high school located?

LAKE CHARLES

In what state is your high school located?

Louisiana

CONFIRM

PREVIOUS

NEXT

NEED HELP? SAVE

CLEAR ALL DATA VIEW FAFSA SUMMARY

EXIT

Help and Hints

Student's High School Name, City, and State

Question 27

Enter the name, city, and state of the high school where you received or will receive your high school diploma.

Select Foreign Country from the "In what state is your high school located?" dropdown box if you received a foreign school diploma that is equivalent to a U.S. high school diploma.

Enter as much information as possible to receive the most relevant search results. For the high school name and city, you may enter the full name or commonly accepted abbreviations or aliases



SEARCH

Student Demographics

School Selection Dependency Status

Parent Demographics

Financial Information

Sign & Submit Confirmation

School Selection



S

U

Е

■ Melanie, based on the information you provided, we have determined that you may qualify for federal student aid. Continue through the application for us to determine how much aid you can receive.



Application was successfully saved.

You can add up to 10 colleges to your FAFSA. If you know your college's school code, use the option to the right to search. If you need help finding your college, use the state (required), city (optional), and school name (optional) fields to begin your search.

All of the information you report on the FAFSA will be sent to each college listed, including the names of the other colleges listed. If you don't want this information sent to a particular college, do not list that school on your FAFSA.

State	Select	•		Federal School Code
City		(optional)	OR	
School Name		(optional)	: ! !	
	SEARCH Search Tips			SEARCH

PREVIOUS

NEXT >

NEED HELP? SAVE

CLEAR ALL DATA VIEW FAFSA SUMMARY

EXIT



SEARCH

Student Demographics

School Selection

Dependency Status

Parent Demographics

Financial Information

Sign & Submit Confirmation

School Selection



S

U

D Ε ■ Melanie, based on the information you provided, we have determined that you may qualify for federal student aid. Continue through the application for us to determine how much aid you can receive.



Application was successfully saved.

You can add up to 10 colleges to your FAFSA. If you know your college's school code, use the option to the right to search. If you need help finding your college, use the state (required), city (optional), and school name (optional) fields to begin your search.

All of the information you report on the FAFSA will be sent to each college listed, including the names of the other colleges listed. If you don't want this information sent to a particular college, do not list that school on your FAFSA.

State Louisiana	•		Federal School Code
City	(optional)	OR	
School Name Southern University	(optional)		
SEARCH Search	<u>Tips</u>	!	SEARCH

PREVIOUS

NEXT >

NEED HELP? SAVE

CLEAR ALL DATA VIEW FAFSA SUMMARY

EXIT



s

D

Е Ν SEARCH

Student Demographics

School Selection Dependency Status

Parent Demographics

Financial Information

Sign & Submit Confirmation

School Selection

You can add up to 10 colleges to your FAFSA. If you know your college's school code, use the option to the right to search. If you need help finding your college, use the state (required), city (optional), and school name (optional) fields to begin your search.

All of the information you include on your FAFSA, with the exception of the list of colleges, will be sent to each of the colleges you list. In addition, all of your FAFSA information, including the list of colleges, will be sent to your state student grant agency.

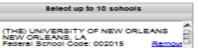


Select a school from the Search Results table and click Add >> to add a school to the Selected Schools table.

Search Results: 120 Showing 1 - 100

_	eartin Results. 120, Growing 1 - 100	•
	Sort By: Best Match School Name	
m	(THE) UNIVERSITY OF NEW ORLEANS NEW ORLEANS, LA Federal School Code: 002015	î
	A & W HEALTHCARE EDUCATORS NEW ORLEANS, LA Federal School Code: 041495	
×	ACADEMY OF INTERACTIVE ENTERTAINMENT LAFAYETTE, LA Federal School Code: 042484	
	AMERICAN SCHOOL OF BUSINESS SHREVEPORT, LA Federal School Code: 026010	
100	AVEDA INSTITUTE COVINGTON, LA Federal School Code: 025009	
	AVEDA INSTITUTE BATON ROUGE BATON ROUGE, LA	Ų
	10 00 4 2 20 21	

ADD >>



VIEW SELECTED SCHOOL INFORMATION

Selected Schools

PREMOUS MEXT

NEED HELP? SAVE CLEAR ALL DATA VIEW FAFSA SUMMARY

EXIT

Site Last Updated: Sunday, January 24, 2016

Download Adobe Reads

Site Last Updated: Sunday, January 24, 2018

Download Adobe Reader



U

D

Ε

N

SEARCH

Student Demographics

School Selection Dependency Status Parent Demographics Financial Information Sign & Submit

Confirmation

Dependency Determination



Application was successfully saved.

Were you born before January 1, 1993?

Yes
No

As of today, are you married?

Yes
No

At the beginning of the 2016-2017 school year, will you be working on a master's or doctorate program (such as an MA, MBA, MD, JD, PhD, EdD, or graduate certificate, etc.)?

Yes
No

Do you now have or will you have children who will receive more than half of their support from you between July 1, 2016 and June 30, 2017?

Yes
No

Do you have dependents (other than your children or spouse) who live with you and who receive more than half of their support from you, now and through June 30, 2017?

Yes
No

PREVIOUS

NEED HELP? SAVE

CLEAR ALL DATA VIEW FAFSA SUMMARY

EXIT

NEXT >

Help and Hints

Student Born Before January 1, 1993?

Question 46

The answer to this question is pre-filled based on your answer to the date of birth question earlier in the application.



U

D

Ε

N

т

SEARCH

Student Demographics

School Selection Dependency Status

Parent Demographics

Financial Information

Sign & Submit Confirmation

Dependency Status Results

Based on your answers to the dependency status questions, you are considered a dependent student. This means you must provide parental information. Select "I will provide parental information" and click Next to continue to Parent Demographics.

If you have a special circumstance and are unable to provide parental information. under very limited circumstances, you may be able to submit your FAFSA without parental information. Select "I am unable to provide parental information" and click Next to get additional information.

- I will provide parental information
- I am unable to provide parental information

PREVIOUS

NEXT >

NEED HELP? SAVE

CLEAR ALL DATA VIEW FAFSA SUMMARY

EXIT

Help and Hints

Dependency Status Results

For dependent students, a special circumstance is a situation that exists between the student applicant and his or her parent(s) which prevents the student from providing parental information.

Select I will provide parental information to continue to Parent Demographics.

Select I am unable to provide parental information to get additional information about special circumstances.

Site Last Updated: Sunday, January 24, 2016

Download Adobe Reader

Р

R

Confirmation

Dependency Student School Parent Demographics Demographics Selection Status **Parent Tax Information** Application was successfully saved. For 2015, have your parents completed their IRS income tax return or another tax return? Will file For 2015, what will be your parents' tax filing status according to their tax return? Married-Filed Joint Return PREVIOUS

CLEAR ALL DATA VIEW FAFSA SUMMARY

Help and Hints

Parent's 2015 Tax Return Filing Status Question 82

If your parents filed or will file a tax return, you must select your parents' tax return filing status for 2015:

Single

Sign &

Submit

Financial

Information

NEXT >

EXIT

- Head of Household
- Married-Filed Joint Return
- · Married-Filed Separate Return
- Qualifying Widow(er)
- Don't know

If your parents filed a 1040 or 1040A tax return, select the tax return filing status from the "Filing Status" field of your parents' tax return.

IE......

NEED HELP? SAVE

Ε



Student Dependency School Parent Financial Demographics Demographics Information Selection Status

Sign & Submit Confirmation

Parent Financial Information



Your parents indicated they "Will file" a 2015 tax return.

If their 2015 income is similar to their 2014 income, use your parents' 2014 tax return to provide estimates for questions about their income. If their income is not similar, click Income Estimator for assistance estimating your parents' adjusted gross income, and answer the remaining questions about their income to the best of your ability.

Once your parents file, they must correct the FAFSA, changing 1) their filing status from "Will file" to "Already completed," and 2) their estimated answers to the final amounts on their 2015 tax return. At that time, they may be able to use the IRS Data Retrieval Tool to transfer their tax return information into the FAFSA.

What type of income tax return will your parents file for 2015?

IRS 1040A or 1040EZ

What was your parents' adjusted gross income for 2015? This amount is found on IRS Form 1040A-line 21 or 1040EZ-line 4.

65,000 00 INCOME ESTIMATOR

How much did your Parent 1 (father/mother/stepparent) earn from working (wages, salaries, tips, etc.) in 2015? This amount is your Parent 1 (father's/mother's/stepparent's) portion of IRS Form1040A-line 7 or 1040EZ-line 1.

40,000 00 S

How much did your Parent 2 (father/mother/stepparent) earn from working (wages, salaries, tips, etc.) in 2015? This amount is your Parent 2 (father's/mother's/stepparent's) portion of IRS Form1040A-line 7 or 1040EZ-line 1.

25,000 00

Help and Hints

Is Parent a Dislocated Worker?

Question 84

Answer this question about the parent who is completing the application.

A person may be considered a dislocated worker if he / she:

- is receiving unemployment benefits due to being laid off or losing a job and is unlikely to return to a previous occupation:
- has been laid off or received a lay-off notice from a job;
- was self-employed but is now unemployed due to

EXIT

NEED HELP? SAVE CLEAR ALL DATA VIEW FAFSA SUMMARY

Student

Demographics

School

Selection



S

т

U

D

Ε

N

SEARCH

Confirmation

Student Tax Information

For 2015, have you completed your IRS income tax return or another tax return?

Will file

For 2015, what will be your tax filing status according to your tax return?

Single

PREVIOUS

NEXT

NEED HELP? SAVE CLEAR ALL DATA VIEW FAFSA SUMMARY

EXIT

Dependency

Status

Parent

Demographics

Financial

Information

Help and Hints

Student's 2015 Tax Return Filing Status Question 34

If you filed or will file a tax return, you must select your tax return filing status for 2015:

Single

Sign &

Submit

- · Head of Household
- · Married-Filed Joint Return
- Married-Filed Separate Return
- · Qualifying Widow(er)
- · Don't know

If you (and if married, your spouse) filed a 1040 or 1040A tax return, select the tax return filing status from the "Filing Status" field of your tax return.

Site Last Updated: Sunday, January 24, 2016

Download Adobe Reader



SEARCH

Student Demographics School Selection Dependency Status Parent Demographics Financial Information Sign & Submit

Confirmation

Student Financial Information



S

т

U

D

Ε

N

T

You indicated you "Will file" a 2015 tax return.

If your 2015 income is similar to your 2014 income, use your 2014 tax return to provide estimates for questions about your income. If your income is not similar, click **Income Estimator** for assistance estimating your adjusted gross income, and answer the remaining questions about your income to the best of your ability.

Once you file your tax return, you **must** correct your FAFSA, changing 1) your filing status from "Will file" to "Already completed," and 2) your estimated answers to the final amounts on your 2015 tax return. At that time, you may be eligible to use the IRS Data Retrieval Tool to transfer your tax return information into the FAFSA.

What income tax return will you file for 2015?

IRS 1040A or 1040EZ

What was your adjusted gross income for 2015? This amount is found on IRS Form 1040A-line 21 or 1040EZ-line 4.

\$ 1,200 OO INCOME ESTIMATOR

How much did you earn from working (wages, salaries, tips, etc.) in 2015? This amount is found on IRS Form 1040A-line 7 or 1040EZ-line 1.

\$.00

PREVIOUS



Help and Hints

Student's 2015 Adjusted Gross Income

Question 36

If you use the IRS Data Retrieval Tool and transfer your information from the IRS into your FAFSA, the answer to this question will be pre-filled and identified as "Transferred from the IRS."

If the answer to this question is not pre-filled, enter the amount of your (and if married, your spouse's) adjusted gross income (AGI) in 2015.

If you filed a tax return (or if married, you and your spouse filed a joint tax

⟨PREVIOUS | MEXT >

EXIT

Site Last Updated: Sunday, January 24, 2016

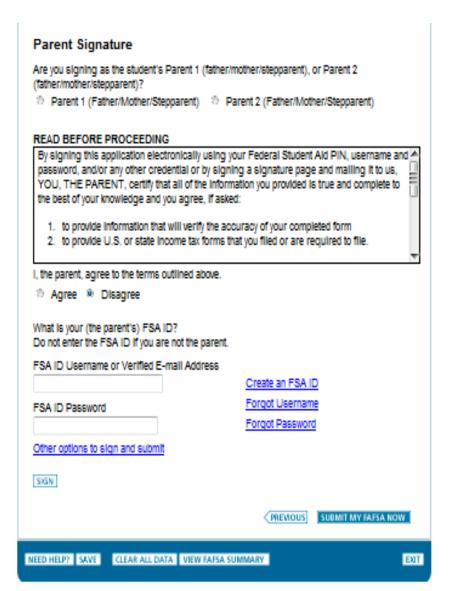
NEED HELP? SAVE CLEAR ALL DATA VIEW FAFSA SUMMARY

Download Adobe Reade

Parent Signature					
Are you signing as the student's Parent 1 (father/mother/stepparent), or Parent 2 (father/mother/stepparent)?					
Parent 1 (Father/Mother/Stepparent)					
READ BEFORE PROCEEDING					
By signing this application electronically using your Federal Student Aid PIN, username and a password, and/or any other credential or by signing a signature page and mailing it to us, YOU, THE PARENT, certify that all of the information you provided is true and complete to the best of your knowledge and you agree, if asked:					
1. to provide information that will verify the accuracy of your completed form 2. to provide U.S. or state income tax forms that you filed or are required to file. To					
I, the parent, agree to the terms outlined above.					
Agree					
What is your (the parent's) FSA ID? Do not enter the FSA ID If you are not the parent.					
FSA ID Username or Verified E-mail Address					
Create an FSA ID					
FSA ID Password Forgot Username					
Forgot Password					
Other options to sign and submit					
SIGN					
PREVIOUS SUBMIT MY FAFSA NOW					
NEED HELP? SAVE CLEAR ALL DATA VIEW FAFSA SUMMARY EXIT					

t Updated: Sunday, January 24, 2016

acy



t Updated: Sunday, January 24, 2016 Download Adobs Seader



School Dependency Selection Status

Parent Demographics

Financial Information Sign & Submit Confirmation

SEARCH

2016-2017 Confirmation Page

PRINT THIS PAGE

Student

Demographics

Confirmation Number: F 08942620203 02/05/2016 12:39:58 Data Release Number (DRN): 9999

Congratulations, Melaniel Your FAFSA was successfully submitted to Federal Student Aid.

3b Does your brother or sister need to complete a FAF\$A? If so, you can transfer your parents' information into a new FAF\$A for your brother or sister to save time. Your parents will have to provide a signature again, but that's all.

What Happens Next

- in 7-10 business days, we will mall you a Student Aid Report (SAR) notifying you that your FAFSA was processed.
- Your FAFSA Information will be made available to your school(s), and they will use it to determine the aid you may be eligible to receive.
- Your school(s) will contact you if they need more information or when they are ready to discuss your financial aid award.
- If you have questions about your financial aid package, contact your school(s).

School(s) on your FAFSA:

School Name	Graduation Rate	Recention Race	Transfer Rase	Additional information from <u>College Newbasor</u>
(THE) UNIVERSITY OF NEW ORLEANS	34%	69%	NA	NA.

The Eligibility Information

Estimated Expected Family Contribution (EFC) = 999999

The EFC is a measure of how much you can contribute to the cost of your education. Schools use your EFC to determine your federal student aid eligibility.

The EFC is not how much aid you will receive or how much you have to pay for college.

Based on the eligibility criteria, you may be eligible for the following:

Pell Grant Estimate - \$3,025.00

Direct Stafford Loan Estimate - \$5,500.00

You may also be eligible to receive other federal, state, or institutional grants, scholarships, and/or work-study.

In addition, you should learn about federal tax benefits for education, including the American Opportunity Tax Credit (AOTC).

You and your parent(s) indicated that you were going to file your taxes and were providing estimated 2015 tax information. Once you and your parents have filed your tax return, you must update the information you reported on the FAFSA to reflect the actual information from the 2015 tax return you and your parents filed. If you filed a federal tax return with the IRS, when you access your FAFSA online, you may be eligible to use the IRS Data Retrieval Tool, which is the best and easiest way to provide accurate tax information. With just a few simple steps, you and your parents can view information from your IRS tax return and transfer that information directly into your FAFSA.

If you have questions, visit www.fafsa.gov and click the "Help" icon on the FAFSA home page.

FSAIC

The Federal Student Aid Information Center (FSAIC) operates a toll-free hotline to provide comprehensive assistance in English, as well as Spanish on:

- General information about federal student aid (Title IV programs);
- The FAFSA application (paper and online);
- FAFSA corrections;
- Student loan history
- ➤ 1-800-4-FED-AID (1-800-433-3243)
- www.StudentAid.gov
- www.FAFSA.gov

Hours:

Monday through Friday

8:00a.m. – 11:00p.m. ET

Extended hours may be available

Questions?