2021 Partnership Health Report

FutureMakers Coalition





2021 Partnership Health Report

FutureMakers Coalition is a collective impact initiative working to help Southwest Floridians earn the high-quality credentials needed to enter the workforce. FutureMakers is not an organization, but a network built around relationships, so it is important to revisit the health of our partnerships. Here's what we found:





ę

There are varying levels of involvement possible with FutureMakers Coalition. Some people sign up because of their interest in the mission, and others do because of their desire to get further involved in the community. We currently have 140 partner organizations, 819 FutureMakers, and 251 of them are active members, which we define as being a member or leader of one of our 22 teams.

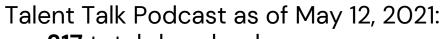
Teams:

Regional Action Teams:

- Aspiration & Preparation: 104 members
- Access & Entry: 72 members
- Persistence & Completion: 128 members

Expert Teams:

• Data & Reporting: 28 members



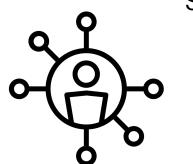
- **317** total downloads
- 65 full downloads
- 252 plays and partial downloads
- 58.1% of downloads were made on mobile apps
- 36.6% of downloads were made on web browsers

Social Media, as of May 27, 2021:

- FutureMakers Coalition Instagram: 776 followers
- FutureMakers Coalition Facebook: 876 followers and 781 likes
- FutureMakers Coalition Twitter: **553** followers
- FAFSAfirst! Instagram: 482 followers
- FAFSAfirst! Facebook: 769 followers and 711 likes
- Scholarships Instagram: 351 followers

Website Statistics, as of May 13, 2021:

- In 2020, there were a total of 6,571 users, 9,238 visit sessions, and 19,793 page views
- The top content in 2020, in order of most to least popular, was the Home page, followed by Events, FAFSA First, Who We Are, News, Reports Join, College Planning, Contact Us, then How We Do It. • So far in 2021, there have been 4,410 users, 8,956 visit sessions, and 13,244 page views



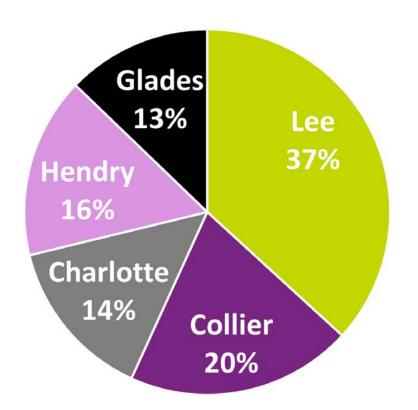


3
IJ

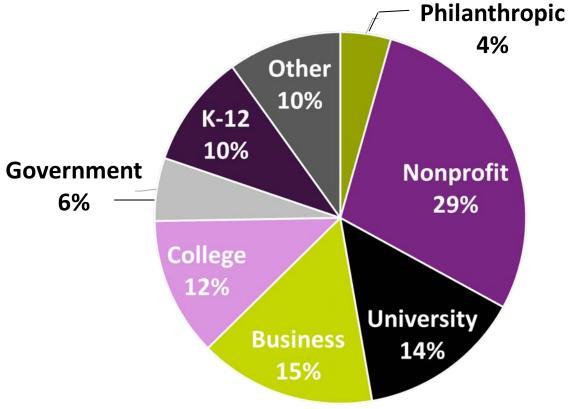
For the past year, we have been sending out monthly newsletters to almost all of our partners. We started sending out these newsletters because of suggestions we received from our last Partnership Health Project. Our most successful newsletter was our most recent edition, sent out in May of 2021: 172 people opened it and 57 people clicked on links in the newsletter. Over the past year, the average number of opens has been 169 and clicks has been 32.

DEMOGRAPHICS

Counties served by our partners:



Sectors/Industries our partners work in:



• Equity: 15 members

• Policy: 4 members

Project Teams & Workgroups:

- Lee County Action: 24 members
- College & Career Readiness: 11 members
- Student Voices: 7 members
- FAFSAfirst! Campaign: 16 members
- FGCU Action Team: 14 members
- FSW Student Voices: **13** members
- Career Pathways/Career Pathways Equity: 26 members
- Healthcare System Alignment: 42 members
- Technical College Completion: 11 members
- Talent Hub Stop-out: 8 members
- Work-based Learning: 12 members
- Hospitality System Alignment: 2 members
- Employer-Led Early Learning Coops: 2 members
- Early Learning System Alignment: 18 members
- Guiding: 12 members
- Champions: 116 members



We wouldn't be able to reach our shared goal of 55% without all of our partners.

2021 Partnership Health Report

FutureMakers Coalition works on systems by changing relationships, and these relationships with our partners are the key to meeting our shared goal of 55%.

97%

of partners said that their partnership with FutureMakers Coalition has the potential to make a significant impact on the region's educational and economic well-being.

88%

of stakeholders feel that their partnership with FutureMakers provides them with the data required for decision-making and continuous improvement.

92%

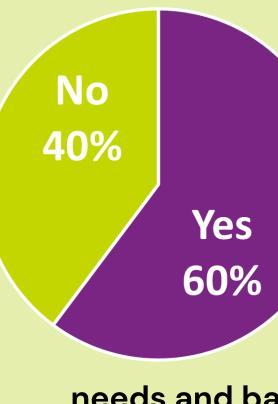
of partners that read our monthly newsletters find them useful. We started sending these newsletters out based on responses to our last partnership health assessment.

Valuable Partnerships

We asked our partners what they thought was most valuable about their partnership with FutureMakers, and we got the following responses:

- **55%** said collaborating with other professionals in the region and making partnerships
- 23% said making systemic change and bettering the community
- **19%** said helping the workforce and students
- 13% said working towards shared goals
- 12% said data & information sharing

Newsletter Helpfulness



Changing Work

60% of our partners have changed their work since they started their partnership with FutureMakers Coalition.

The most commons responses showed that these changes include **utilizing a larger network and having more partners**, being more aware of

needs and barriers in the region, and making progress on shared goals and community impact.

Other responses showed that our partners are focusing more on **equity and diversity in their work**

Based on suggestions from the Coalition, we started sending out monthly newsletters. Here is what our partners say is most helpful about the newsletters:

- **38%** said it keeps them up to date on the Coalition's efforts, progress towards the goal, and other work happening in the community, helping them feel more connected to FutureMakers
- **14%** find the Partner Spotlight and other project highlights and success stories helpful
- **14%** said the reminders about upcoming events and activities

Meeting Platforms

Since the onset of the COVID-19 pandemic, we have started using Zoom as a meeting platform. We asked our partners what they have thought about this transition:

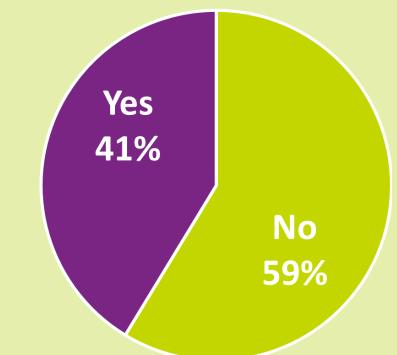
- **71%** said Zoom has been very useful as a meeting platform
- **27%** said Zoom has only been somewhat useful since the start of the pandemic
- **41%** said they would prefer to meet in person in the future, as COVID allows
- **38%** said they would like meetings to stay online
- 21% said they do not have a preference as to how future meetings are held

and taking a more **regional approach in order to serve a broader population**. Other changes include using a **solution-focused approach** to projects, **changing hiring processes**, and **adding strategic initiatives** to work.



Policies & Practices

41% of our partners said they have changed policies or practices because of their work with FutureMakers. According to the survey responses, two of the most common changes have been equity and diversity policies and



practices that focus on how to **better serve** students. Other notable responses include policies and funding for non-traditional, or "stop-out" students as well as the implementation of internship programs for local high schools. Other



organizations have altered their hiring and training processes, have increased levels of community engagement, and are approaching their work through a lens that is more focused on regional issues and goals.



INVESTORS

Those who have made a financial commitment to FutureMakers Coalition:



SUPPLIERS

Those who give their services or products in-kind to help the work of FutureMakers Coalition:



Morgan Stanley



EXPERTS

Those who give their expertise to help FutureMakers Coalition:













SUPPORT SYSTEM







FutureMakers Coalition Partner